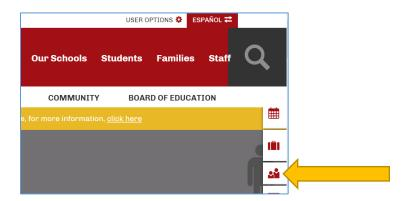
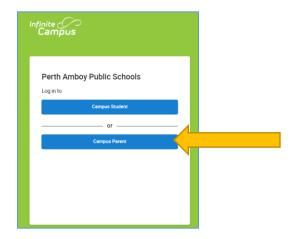
## Accessing 3<sup>rd</sup> Marking Period Grades on Infinite Campus

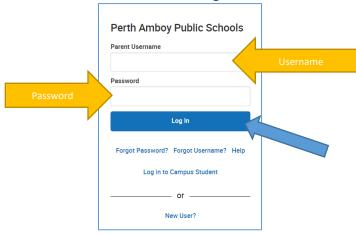
- 1. Go to the district homepage: www.paps.net
- 2. Click on Parent Portal



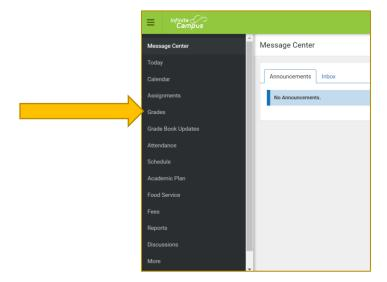
3. Select Campus Parent



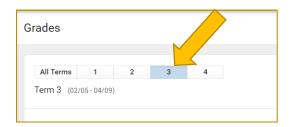
4. Type in your Username and Password. Click Log In



5. From the left side panel, click on Grades



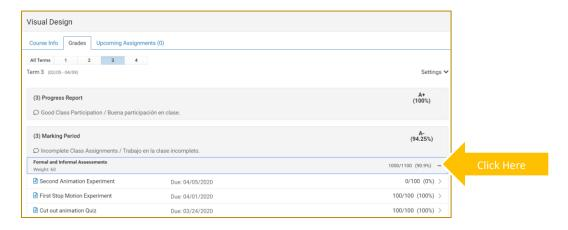
6. Click on the 3 to change the term to the third marking period.



7. You will see all the courses your child is enrolled in as well as the grade that was posted. Click the task (Marking Period) to view the Categories that contribute to the grade.



8. Expand categories by clicking the + sign to view all included assignments. Click on the assignment to view details.



> If you are in need of password information or have any questions, please contact your respective Home School Liaison:

School	Name	Email Address
Perth Amboy High School	Melissa Morales	melimorales@paps.net
PAHS - South Campus	Beatriz Jimenez	beatjimenez@paps.net
Personalized Learning Program	Felix Velez	felivelez@paps.net
W. C. McGinnis School	Oliver Diaz	olivdiaz@paps.net
S. E. Shull School	Carolyn Arlequin	caroarlequin@paps.net
E. J. Patten School	Julisa Mugica	julimugica@paps.net
A. V. Ceres School	Luz E. Aguilar	luzaguilar@paps.net
J. J. Flynn School	Kasie Rosario	kasirosario@paps.net
Dr. H. N. Richardson School	Nancy Trejo	nanctrejo@paps.net
R. N. Wilentz School	Jennifer Mesa	jennmesa@paps.net
Dual Language School	Frank Mugica	franmugica@paps.net
R. M. Lopez School	Daniel Rivera	danirivera@paps.net
Bilingual Department	Amarilis Peralta-Raju	amarperaltaraju@paps.net
Special Services Department	Liliana DelaCruz	lilidelacruz@paps.net